Spring Blessing Block of the Month – Updated 25th June 2020

There is a fabric requirement error in Month Four – Background fabric.

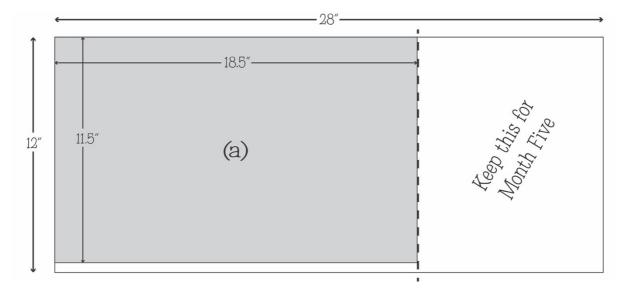
This will only effect customers who receive their fabric in monthly instalments.

Those who have received full fabric kits upfront, can continue to cut from their background fabric and will remain unaffected.

If you have received your **fabric monthly, please work through the following amendment** to ensure that you still get the required pieces from your available fabric.

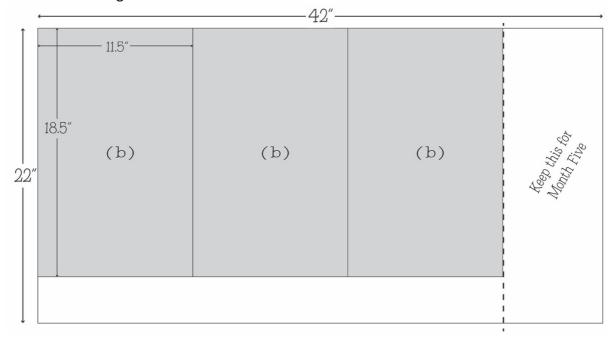
Month Four amended cutting instructions: -

Retrieve the 12" x 28" piece of background fabric left over from Month Two and cut the following: -



(a) Cut one 11.5" x 18.5" rectangle. Keep the 12" x 9.5" rectangle for Month 5 (instructions below).

Month Four background fabric 22" x WOF

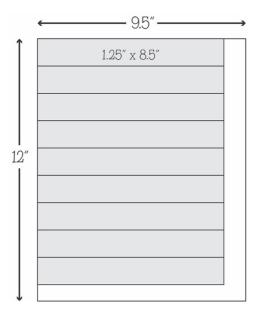


(b) Cut three 18.5" x 11.5" rectangles. Keep the 22" x 7.5" rectangle for Month 5 (instructions below).

Month Five amended cutting instructions: -

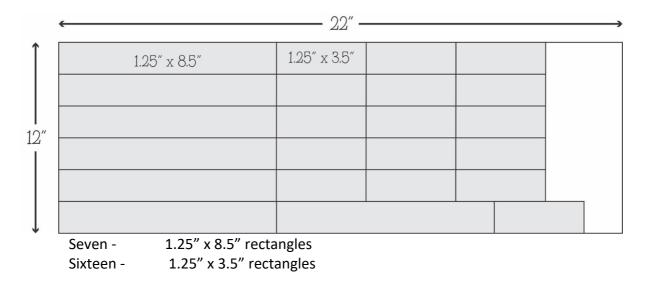
The below instructions replace the cutting instructions for the 12" x 28" background fabric on Page 4 only.

Take the 12" x 9.5" rectangle (see above) and using the diagram below, cut: -



Nine - 1.25" x 8.5" rectangles

Take the 22" x 7.5" rectangle (see above) and using he diagram below, cut: -



Month Five

Some fabric requirements were omitted from the back of the pattern and have been corrected for future printings.

The complete fabric requirements for Month Five are:

Log Cabins

Four (4) feature prints (10" x 20")

One (1) 10" Square (Green Floral Stripe)

Three (3) 12" x 10" Rectangles (Florals with Stripe)

Two (2) 15" x 10" Rectangles (Floral with Swirl)

One (1) 13" x 10" Rectangle (Floral with Swirl)

One (1) 14" x 10" Rectangle (Floral with Swirl)

Four (4) 15" x 10" Rectangles (Paisley Print)

Four (4) 15" x 10" Rectangles (Check & Spots Prints)

Background Fabric - 42" x WOF

The Shop owners cutting guide for Month 5 remains unchanged. Month Four, background fabric has been amended.